

WE'VE BEEN BUILDING YELLOWEN PLATE BOATS SINCE 1984. THESE YEARS OF EXPERIENCE AND HONING SKILLS IS WHAT HAS MADE YELLOWFIN PLATE BOATS ONE OF THE MOST TRUSTED BUAN IN THE COUNTRY. TRUST THAT YOU CAN TAKE MILES OFFSHORE. TRUST TO GET YOU HOME IN THE ROUGHEST CONDITIONS. TRUST THAT WE ARE HAND BUILT AND FESTED TOUGH! A GOOD REPUTATION DOES NOT HAPPEN OVERNIGHT, IT COMES FROM CONSISTENT CUSTOMER SATISFACTION AND EXCEEDING EXPECTATIONS. OUR **BOATS HAVE BEEN TRIED, TESTED, REFINED AND NOW MASTERED** INTO THE RANGE OF 27 KEY MODELS. OVER THE 35 YEARS OF **BUILDING YELLOWFIN PLATE BOATS WE HAVE GROWN FROM A** COUPLE OF MODELS TO A RANGE THAT OFFERS AN ULTIMATE BOAT PACKAGE FOR EVERY SERIOUS ANGLER.

MANUFACTURING

YOU CAN REST ASSURED THAT YELLOWFIN PLATE BOATS ARE BUILT BY A TEAM OF HIGHLY PASSIONATE, SKILLED WELDERS AND TECHNICIANS FROM THE TOUGHEST MARINE GRADE MATERIALS. OUR COMBINATION OF AN INNOVATIVE TEAM OF MARINE ENGINEERS, SKILLED WELDERS AND TECHNICIANS WITH PREMIUM QUALITY MATERIALS PRODUCES THE ULTIMATE OFFSHORE FISHING RIG.



TESTED TOUGH



Yellowfin Plate boats are designed by 8 full time Research and Development professionals with over 150 years of combined marine design expertise. Their diverse backgrounds include mechanical engineering, hands on sheet metal and broiler fabrication, and certification in AutoCAD/Solid Works computer program design

Ensuring the Yellowfin Range is tested tough since 1984 we have been perfecting the hull and ride and durability of our boats. The Offshore HD Hull was achieved 10 years ago and since then hundreds of hours have been spent testing the hull and Marine Core Construction in a range of conditions.

SPECIALIST WEI DERS AND TECHNICIAN



Every Yellowfin is handcrafted in our Gold Coast based specialised plate boat factory by a team 17 highly skilled specialist welders. With over 100 hours of welding in each Yellowfin our technicians pride themselves on producing only quality products. Our welders are challenged to hone their skills to perfection, from the start they are trained in the foundations of marine welding knowledge as well as tests skills and certification before they are promoted to start working on our hulls. The next step is to become a professional at building more complicated medium sized aluminium boats, challenging workers to hone their skills to perfection. Finally workers are selected to be part of the Yellowfin Plate Boat team, a group of Plate Boat Specialists and the most sought-after position in all of marine manufacturing.

MARINE CORE CONSTRUCTION



The Marine Core construction of the Offshore Hull requires more than 100 hours of welding by some of the best qualified welders in Australia to ensure each boat that leaves our sheds displays quality and is seriously tough.

The Yellowfin range is constructed of 6mm marine grade 5083 aluminium bottom sheets and 4mm side sheets (6200 and above). The 'Marine Core' construction ensures that strength really does come from within with a subframe rib structure of longitudinal and latitudinal ribs made from 6mm vertical stringers welded 200mm apart out to the chine and 5mm horizontal ribs welded 500mm apart all the way to the front of the boat to reinforce strength and the shape of the hull. This combination locks the hull together working as one piece with no room for distortion so it can take rough swell and chop. The self-draining floor is supported by a box section floor frame. The backbone of the Yellowfin, the keel and chines are reinforced by being welded a huge four times and all extrusion is specifically designed for marine use.

PLATE BOAT CHECK LIST



✓

OFFSHORE HD HULL

The Yellowfin Offshore HD Hull features a variable deadrise to 19 degrees at the transom for models 6200 and above and 14 degrees at the transom for 5800 models allowing the Yellowfin range to tackle the toughest conditions and easily manoeuvre through swell.


Carefully crafted with a deep V the Offshore HD Hull ensures every Yellowfin gives its captain a predictable, soft and steady ride, carving through swell with ease. There is no pounding, our boats don't plough into swell like a submarine they move cut through it. Constructed with 6mm bottomsheets (5mm for 5800 models) and locked together with Marine Core Construction the feedback from even the most experienced boaters is this hull is soft, predictable and safe.





REVERSE CHINE

The variable Reverse Chine is perfectly paired to the Deep V of the hull and works to deflect spray away from the boat creating a drier ride and enhances stability especially at rest so you can expect a predictable journey and enjoy your fishing in all conditions.





AUTO DRAIN DECK


The fully sealed Auto Drain Deck is the ultimate piece of mind. It quickly and efficiently expels excess water from the hull with a rear gutter which guides water to a separate lower chamber ready to be pumped out. Separate to the underfloor bilge pump the Auto Drain Deck offers you another layer of safety.

STANDARD FEATURES



UNPAINTED GUNWALES & TRANSOM DUCKBOARD

We know your plate boat is your prized possession, but we also know it's a work horse you can't be too precious about when tackling the conditions. That's why we have left the high usage areas of every boat unpainted, so you don't have to worry about a trivial scratch.



AUTO-DRAIN DECK

The Auto Drain Deck expels water quickly and efficiently from the hull with a rear gutter which guides excess water to a lower chamber ready to be pumped out. Separate to the underfloor bilge pump Auto Drain Deck offers you another layer of safety.



LIVE BAIT TANK WITH VIEWING WINDOW

The live bait tank is fitted to the back deck and is complete with a front viewing window. The bait tank also includes and external pickup which circulates fresh water through the tank while the boat is under way.



UNDERFLOOR FUEL TANKS

If you are looking for a proper platey you need maximum fuel capacity to get you there and back no questions asked. We have maxed out our models to include some of the largest fuel tanks - relative to model size - on the market. Our 7600 Southerner model features a massive 380L tank - think of all the places you could go with that capacity. All fuel tanks are easy to access, fully serviceable and removable complying with Australian standards and helping with any routine maintenance.



REEL EASY FOLDING ROD HOLDERS

The Reel Easy rod holders located on the hard-top fold down at the pull of a pin making it easy for everyone to access.



STORAGE

Packed with plenty of storage options you have the large side pockets along both port and starboard sides as well as cabin bunk storage in all cabin models.



HYDRAULIC STEERING

Hydraulic steering as standard helps make the driving experience easy and hassle free and gives you ultimate control over your vessel.



VHF RADIO

A quality VHF Radio is a necessity when travelling offshore for the day in any conditions, so every model receives this no questions asked.



DUAL BATTERY WITH ACCESS TO ISOLATOR SWITCH

The dual battery setup is built into the back of the transom in a tidy compartment with easy access to not only the batteries but the isolator switch.



CATCH N RELEASE

The Catch N release mechanism makes launching and retrieving your boat at the ramp a breeze. As you nudge your boat forward on the trailer the latch will be caught holding your boat in place – it's so easy you can do it all yourself.



ZIPWAKE TRIM TABS

Premium Zipwake trim tabs are now available as standard across various models or can be easily optioned up onto any model.



TRANSOM DOOR

The hinged transom door located on the starboard side of the back deck makes easy access in and out of the boat now with a new and easy opening mechanism.



BASIC FLOTATION

Safety is always at the forefront of all our boat designs, so every Yellowfin model meets or exceeds all basic floatation specifications, complying with Australian boat building standards.

FEATURES



ALLOY CUTTING BOARD

Option up with a hand-built aluminium cutting board station equipped with welded in rod holders, under tray storage, large drainage tube, sizeable bait gutter and heavy duty, replaceable cutting surface.



HEAVY DUTY DIVE LADDER

If easy access in and out the boat is essential to you option up to the heavy-duty dive ladder fitted to the starboard side of the transom accompanying the transom door. The 3 step ladder is built from aluminium treadplate for a better grip.



DECK WASH

Make washing down the deck an easy task with the optional deck wash installed to be easily accessible.



BURLEY BUCKET

A popular option with many anglers, the Yellowfin Burley Bucket has had an upgrade with a new matte black colour it is fitted to the port side of the transom.



MUIR DRUM WINCH

Option up to an electric winch to take the hard work out of deploying and retrieving the anchor.



ELECTRIC TOILET

For a little more comfort for your fishing trip option up to the electric toilet located in the cabin for privacy.



ULTIMATE BAIT & FISHING STATION

This upgrade is for the serious anglers – designed by fisherman for fisherman. The fold down hatch opens to 10 tackle trays drawers while the station also features a fishing reel dispenser, replaceable cutting board, drink holders and 4 rod holders. This the elements out of the cabin when on the water. really will be your best mate on your next fishing trip.



LOCKABLE ROLLER CABIN DOOR

A newly released feature for the Southerner models- you can now add a lockable roller door to your cabin. This is perfect to help protect your gear when stored in your boat or just to keep



LED LIGHTING KIT

Option up to a LED Lighting Kit perfect if you like to head out before the sunrise - you no longer need to set up in the dark.




CABIN BUNK & CUSHION INFILLS

To add a little more comfort to your cabin we recommend optioning up to cabin cushion infills and back rest.



FUSION SOUND SYSTEM & SPEAKERS

If you like to play some tunes while out the water - this is a must have feature. With 6inch speakers and Bluetooth capabilities you can keep everyone entertained.

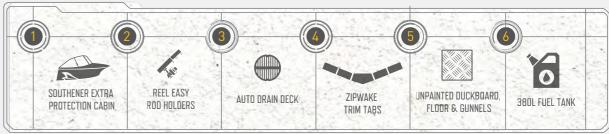


EXTERNAL HAND WASH

Add an extra layer of comfort and practicality with an external hand wash, which is activated by a foot pedal.



SOUTHERNER 7000/7600





OPTIONS



AIT STATION



REAR LOUNGE



DIVE I ADDED



With a massive amount of cockpit space, the Yellowfin Plate Southerner has plenty of room to fish with a maximum of 7 people onboard. The Yellowfin Plate Southerner comes in two models; the 7000 and 7600 are Equipped with a whopping 320 L and 380 L respectively. Ideal to venture immense distances.

With a 220cm long v-berth and optional lockable cabin, adventurers will find it very comfortable to travel to overnight destinations. Take it a step further and option up to a lockable cabin to ensure gear is safe while transporting the boat or docked at the jetty.

Whether you are boarding the vessel from land, the dock or coming in from a spear fish, there is easy entry up the robust dive ladder, through the solid simple transom door and comfortably sit on the new folding rear lounge.

Yellowfin Plate boats are equipped with 6 Reel Easy Rod holders on its hard top. The fold down feature makes it easier to access rods at a moment's notice. The techy fisho will be excited with the huge dash space fitted big enough to fit a 16-inch sounder and an 80 amp wiring harness to allow for plenty more accessories.

The new captivating side and interior paint colours and black themed accessories make every Yellowfin Plate boat a head turner. In addition, gunnels, plate aluminium floor and the duck board remain unpainted to keep high wear areas in good condition.



HARD TOP 6200/6500





Featuring a fully welded checker plate floor with box section floor frame for extra strength this boat comes ready to take on the ocean. The Hard Top comes complete with a hardened glass windscreen and wind screen wiper kit because we know you like to fish in all conditions. Cabin grab rails make accessing the bow of the boat and anchorwell an easy and safer task.

When comparing sizes the 6200 and 6500 models share the same cabin, with the extra room being gained in the back deck for extra fishing space. And in both models with the large cabin bunks for storage – you can also option up with cabin cushions for more comfort.

With Hydraulic steering and new Zipwake Trim Tabs as standard the hard top range handles like a dream. The new side and interior paint colours and black themed accessories make every Yellowfin Plate boat a head turner. In addition, gunnels, plate aluminium floor and the duck board remain unpainted to keep high wear areas in good condition.

OPTIONS For full list of options, see your dealer or yellowfinplateboats.com.au

LED LIGHT KIT















FOLDING HARD TOP 5800/6200/6500













DECK WASH



DIVE LADDE

The FHT can be changed on the fly. If unruly weather hits, put the clears up for protection. When there is a warm ocean and the sun is out, put the top up. Lastly fold the FHT and windscreen down and the highest point of the will be 212 cm fitting nicely in a garage.

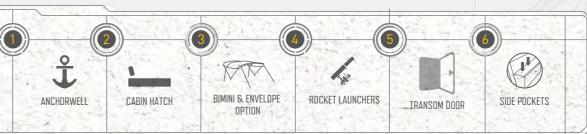
The captain and navigator chairs are large, comfortable and placed on top of an aluminium tackle box storage, sealed storage box or esky storage. The wide walk through from the cockpit to the cabin makes it easy to manoeuvre around this vessel. For the techy fisho, the FHT has a dash with plenty of space for controls and up to a 16-inch fishfinder, a screen large enough to see from anywhere in the cockpit

Serious anglers will choose the Platinum Pack and fit their boats up with a burly bucket, transom cutting board, deck wash, cabin cushions and more The single and two-tone paint options in combination with the all black accessories will turn heads when any Yellowfin Plate boat is launched.

Yellowfin Plate Boats has revolutionized its range and is equipped with the Offshore HD Hull. A durable hull designed to for a soft, stable and dry ride. To fuel you passion for adventure, the 5800, 6200 and 6500 FHT have massive fuel capacities of 190L, 240L and 260L respectively. Paired with a maximum horsepower of 135 HP, 175 HP and 200 HP respectively, the FHT will get to your distant destination faster.



CABIN 5800/6200/6500/7000/7600





Construction-wise the Yellowfin range features a fully welded checker plate floor with box section floor frame offering extra strength. The 'Marine Core' construction ensures that strength truly does come from within with a sub frame rib structure of longitudinal and latitudinal ribs made of 6mm vertical stringers and 5mm horizontal ribs.

The auto drain deck gives you the ultimate peace of mind when fishing in rough weather. A rear catchment area guides water out to a lower chamber to drain out through the scupper system, so you no longer need to rely on a bilge pump.

A bimini and clears can easily provide the cabin configuration with more protection from the elements for the driver and navigator. All models can be optioned up and personalised with features such as: drum winch, LED light kit, esky and storage seat options and a cabin bunk infill.

OPTIONS For full list of options, see your dealer or yellowfinplateboats.com.au





BURLEY BUCKET











SPARE WHEEL AND CARRIER





CENTRE CABIN 5800/6200/6500/7000/7600





The Centre Cab was designed to be the best of both worlds from fellow fisho feedback. This model has never been seen before in the Yellowfin Plate line up.

There is a large cockpit area where the fishing begins, but when the mackerel, snapper or jewys take a sudden turn, nothing blocks fishos from walking all around the cabin.

This is the ideal boat for all fishing, men or women, young or old. Amenities include a 2 person reversible strike chair with room for a 140 L esky, dry storage inside the cabin and the option to add a porta potty for comfort and privacy.

To add the most fishability, customers can choose to upgrade to the Platinum pack which comes with all the fishing necessities including deck wash, a transom cutting board, burley bucket and sinker cup holders.

The Yellowfin Plate self-draining deck is completely sealed and has a no return scupper system for increased safety and to allow water to drain when cleaning the boat after a


The Yellowfin Plate boats can carry between 5 - 7 people based on which model, all fuel tanks are fully serviceable (ie. removable) and each model is manufactured with 5083

OPTIONS For full list of options, see your dealer or yellowfinplateboats.com.au



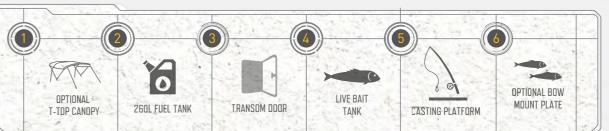


LED LIGHT KIT





CENTRE CONSOLE 5800/6200/6500/7000/7600



All models come standard with Yellowfin Plates Spartan Console. A rugged, wide console that has plenty of room for electronics and grab rails to hold on during critical moments. For additional cover, a Dolphin Pro T-Top can be installed. The biggest of Yellowfin Centre Consoles (7000 or 7600) can be optioned up to the Mega Console. Fabricated out of aluminium, the folding console is 220cm high with 6 rod holders, space for a 16 inch sounder and room for a radio or other accessories in the top.

Standard fishing options make the Centre Console an ideal drive away package with 6 side deck rod holders, a live bait tank and self-draining deck. Customers can choose extreme fishability with the Platinum Pack which includes a bow mount plate, removable bait board, deck wash and much more.

To get up to the 520mm high raised casting platform, there are two steps on either side of the boat with a space in the middle so that customers can fish at sea level and or raised up. Inside the casting platform is a large hatch that is can fit a large esky.

The strike chair in the Centre Console is wide enough for two passengers and can quickly be reversed with two release pins. Yellowfin Plate owners can be driving one minute and fishing the next. While driving the Yellowfin Plate Centre Console, the Offshore HD Hull will keep drivers stable and dry something important to this style of boat since it is exposed to mother nature's elements.

OPTIONS For full list of options, see your dealer or yellow finplate boats.com.au















REAR CONSOLE 5800/6200/6500/7000/7600





OPTIONS For full list of options, see your dealer or yellowfinplateboats.com.au



MOUNT DI ATE



OWRANCE SOUNDER



DADE WHEEL AND CADDLE



DIVE LADD

This design was developed in the NT by the saltiest of guides and used across Australia because it has complete visibility of the entire vessel while driving the boat putting the captain on the fish and the smooth ride while seated at the transom.

The Rear Console design positions the captain and two passenger seats at the rear of the boat with three additional seat positions; one on the casting platform and two in the middle of the vessel.

Versatility is the name of the game. In addition to the 6 seat post positions, there is a removable bait board casting convenience and a console with plenty of space for endless electronics.

Yellowfin Plate boats are built with marine core construction and equipped with the perfectly balanced Offshore HD hull. The variable deadrise eliminates the tippy feeling and slices through chop with ease.


The Rear Console has a large central fishing area and raised casting platform to give fishos different vantage points while fishing. To get up to the casting platform, there is a step/storage compartment large enough to house 2-3 three electric motor batteries. Inside the casting platform is a large hatch that is can fit a large esky.



JOB TODAY


6 COLOURS TO CHOOSE FROM













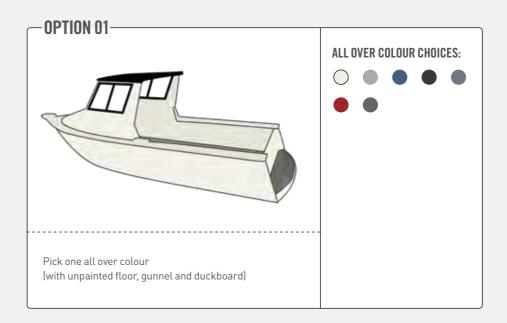


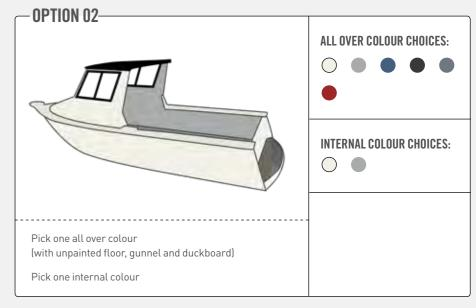




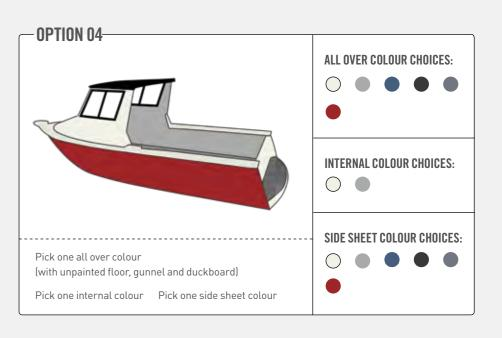
GRAPHITE CLEAR OVER BASE

All colours shown are as close as the reproduction process allows.










FIND THE RIGHT TRAILER FOR YOU

TRAILER CODE	DESCRIPTION	ATM (kg)	TARE WEIGHT (kg)	LENGTH (mm)	WIDTH (mm)	BRAKES	RIM SIZE	ALLOY / STEEL Wheels	GALVANISED AXLE / SPRING	SWING UP JOCKEY	SEALED BEARING UNITS	LED LIGHTS	WALKWAY	SPARE WHEEL & CARRIER	CATCH & RELEASE
TAY1850T13RB	ROLLED I-BEAM ALLOY - YELLOWFIN TANDEM MULTI-ROLLER	1850	420	6550	2250	Y	13"	A	Y	Y	Y	Y	OPT	ОРТ	STD
TAY622000T13RB	ROLLED I-BEAM ALLOY - YELLOWFIN TANDEM MULTI-ROLLER	2000	440	6970	2310	Y	13"	A	Y	Y	Y	Y	ОРТ	ОРТ	STD
TAY622600T14RB	ROLLED I-BEAM ALLOY - YELLOWFIN TANDEM MULTI-ROLLER	2600	560	6970	2250	Y	14"	A	Y	Y	Y	Y	ОРТ	ОРТ	STD
TAY672600T14RB	ROLLED I-BEAM ALLOY - YELLOWFIN TANDEM MULTI-ROLLER	2600	560	6970	2250	Y	14"	A	Y	Y	Y	Y	ОРТ	ОРТ	STD
TAY692000T13RB	ROLLED I-BEAM ALLOY - YELLOWFIN TANDEM MULTI-ROLLER	2000	500	7370	2270	Y	13"	A	Y	Y	Y	Y	ОРТ	OPT	STD
TAY742750T14RB	ROLLED I-BEAM ALLOY - YELLOWFIN TANDEM MULTI-ROLLER	2750	560	7500	2310	Y	14"	A	Ÿ	Y	Y	Y	OPT	OPT	STD

^{*}Please Check With Local Dealers For State Availability On Certain Models



The contents of this brochure, excluding Warranty Provisions, will not form part of any contractual agreement. Yellowfin recommends all persons comply with their local boating regulations and are familiar with safe boating practices. This brochure is designed to provide you with an introduction to the Yellowfin Products (including available optional equipment). Because of changes in conditions and circumstances Yellowfin* reserves the right at any time, at its discretion, and without notice, to discontinue or change the features, designs, materials, colours and other specifications and the prices of its products and to either permanently or temporarily withdraw any such products from the market without incurring any liability to any prospective purchases. Details referred to in this brochure are based on pre-production specifications and could be altered or deleted prior to the boats sale date. Because of variations which occur in manufactured products, all capacities, measurements, dimensions and weights quoted should be taken as approximate only and are subject to change. Yellowfin reserves the right to discontinue or change any of the exterior colours and interior trims referred to in this brochure at any time without notice. Every effort has been made to depict boat colours and trims as realistically as possible in this brochure; however some variation may occur due to printing limitations. Always consult an authorised Yellowfin dealer to view actual colours and trims and for the latest information with respect to features, specifications, prices, optional equipment and availability before deciding to purchase. Yellowfin does not offer factory direct sales or prices. For updated specifications, please refer to the Yellowfin website www.yellowfinplateboats.com.au

*Yellowfin- Telwater Pty Ltd. (A.B.N. 15 010 795 507) Printed June 2019, version 1. Design by Sin Design and Branding *20679

